ISSN: 0256-307X

中国物理快报 Chinese Physics Letters

Volume 32 Number 4 April 2015

A Series Journal of the Chinese Physical Society Distributed by IOP Publishing

Online: http://iopscience.iop.org/0256-307X http://cpl.iphy.ac.cn



On the Gradient of the Electron Pressure in Anti-Parallel Magnetic Reconnection *

WANG Huan-Yu(王焕宇), HUANG Can(黄灿)**, LU Quan-Ming(陆全明), WANG Shui(王水) CAS Key Laboratory of Geospace Environment, Department of Geophysics and Planetary Science, University of Science and Technology of China, Hefei 230026

(Received 22 October 2014)

We first perform a two-dimensional particle-in-cell simulation of anti-parallel magnetic reconnection to verify that in the electron diffusion region the reconnection electric field is mainly balanced by the gradient of the electron pressure. Then, by following typical electron trajectories in the fixed electromagnetic field of antiparallel reconnection, we calculate the gradient of the electron pressure. We find that the resulted gradient of the electron pressure is equal to the reconnection electric field. This indicates that in the electron diffusion region the reconnection electric field is balanced by the gradient of the electron pressure, which results from the electron nongyrotropic motions. Our result gives a microphysical explanation of the balance between the reconnection electric field and the gradient of the electron pressure.

PACS: 52.20.Dq, 52.65.Rr DOI: 10.1088/0256-307X/32/4/045201

As a fundamental physical process in plasma, magnetic reconnection is closely related to the rapid energy conversion: the magnetic free energy stored in a current sheet suddenly releases, which accelerates and heats the plasma. $^{[1-7]}$ The diffusion region, which is strongly localized and extending several ion Larmor radius in collisionless reconnection,[8-11] facilitates the topological changes of the magnetic field lines.

Derived from the Vlasov equation, the electron momentum equation without classical collisions can be expressed as [11-14]

$$\boldsymbol{E} = -\boldsymbol{V}_e \times \boldsymbol{B} - \frac{1}{n_e e} \nabla \cdot \boldsymbol{P}_e - \frac{m_e}{e} \left(\frac{\partial \boldsymbol{V}_e}{\partial t} + \boldsymbol{V}_e \cdot \nabla \boldsymbol{V}_e \right), \tag{1}$$

where \boldsymbol{E} and \boldsymbol{B} are the electric field and the magnetic field, P_e is the electron pressure tensor, n_e and V_e are the electron density and bulk velocity. The right-hand side (RHS) of Eq. (1) is composed of three parts: the first term representing the electron convection effect, the second term showing the gradient effect of electron pressure, and the last term containing the inertial effect of the electrons. In the two-dimensional (2D) case, where magnetic reconnection is assumed to occur in the (x,z) plane with $\partial/\partial y=0$, the y component for Eq. (1) is

$$E_{y} = -\left(V_{ez}B_{x} - V_{ex}B_{z}\right)$$

$$-\frac{1}{n_{e}e}\left(\frac{\partial P_{exy}}{\partial x} + \frac{\partial P_{eyz}}{\partial z}\right)$$

$$-\frac{m_{e}}{e}\left(\frac{\partial V_{ey}}{\partial t} + V_{ex}\frac{\partial V_{ey}}{\partial x} + V_{ez}\frac{\partial V_{ey}}{\partial z}\right). \quad (2)$$

The characteristic lengths below which the electron convection, the gradient of the electron pressure, and the electron inertial terms take place are $c/\omega_{\rm pi}$, $c/\omega_{\rm pe}$ and $c/\omega_{\rm pe}$, respectively, (where $\omega_{\rm pi}$ and $\omega_{\rm pe}$ are the

plasma frequencies for ions and electrons while $c/\omega_{\rm pi}$ and $c/\omega_{\rm pe}$ are the inertial lengths for ions and electrons). The vicinity of the X line in anti-parallel magnetic reconnection has multi-scale structures. [5,6,15–17] In the ion diffusion region (with the scale of the ion inertial length) the electrons are frozen in the magnetic field while ions are unmagnetized, which causes the Hall effect: a quadruple structure of the out-ofplane magnetic field and the reconnection electric field dominated by the electron convection. In the electron diffusion region (with the scale of the electron inertial length), both ions and electrons are unmagnetized, and the reconnection electric field is balanced mainly by the gradient of the electron pressure. The electron inertial term is considered to be negligible in both the ion and electron diffusion regions. It has recently been demonstrated that the evolution of the gradient of the electron pressure in the electron diffusion region is related to the onset of magnetic reconnection. [18]

Although it is generally accepted that the reconnection electric field in the vicinity of the X line during anti-parallel reconnection is balanced mainly by the gradient of the electron pressure, which is demonstrated by comparing the two terms obtained from 2D particle-in-cell (PIC) simulations, [7-10] the detailed microphysics is still unknown. In this Letter, by studying electron dynamics in the electron diffusion region, we demonstrate that the reconnection electric field is balanced by the gradient of the electron pressure, while the gradient of the electron pressure is generated due to the electron nongyrotropic motion. This gives a microphysical explanation of the balance between the reconnection electric field and the gradient of the electron pressure in the electron diffusion region.

A 2D PIC simulation code is used here, which has been widely used to study magnetic

^{...331067,} \$\alpha\$013CBA0150. \$\alpha\$120010, and the Ki *Supported by the National Natural Science Foundation of China under Grant Nos 41331067, 11220101002, 11235009, 41274144 and 41121003, the National Basic Research Program of China under Grant Nos 2013CBA01503 and 2012CB825602, the Ph.D. Foundation of the Ministry of Education of China under Grant No 20123402120010, and the Knowledge Innovation Program of Chinese Academy of Sciences under Grant No KZZD-EW-01-4.

^{**}Corresponding author. Email: canhuang@mail.ustc.edu.cn © 2015 Chinese Physical Society and IOP Publishing Ltd

reconnection. [20-22] The initial configuration is a 1D Harris current sheet in the (x, z) plane, where the initial magnetic field is given as

$$\mathbf{B}_0(z) = B_0 \tanh(z/\lambda) \mathbf{e}_x,\tag{3}$$

where B_0 is the asymptotical magnetic strength and λ is the half width of the current sheet. The corresponding number density is

$$n(z) = n_{\rm b} + n_0 \operatorname{sech}^2(z/\lambda),\tag{4}$$

where $n_{\rm b}$ is the number density of the background plasma, and n_0 is the peak Harris number density. The initial distribution functions for the ions and electrons are Maxwellian with a drift speed in the y direction satisfying $V_{i0}/V_{e0} = -T_{i0}/T_{e0}$, where V_{i0} (V_{e0}) and T_{i0} (T_{e0}) are the initial drift speed and temperature of ions (electrons), respectively. In the simulation, we set the temperature ratio as $T_{i0}/T_{e0} = 4$, and the density ratio is $n_b/n_0 = 0.2$. The initial half width of Harris current sheet is $\lambda = 0.5c/\omega_{\rm pi}$, where $c/\omega_{\rm pi}$ is defined by n_0 . The mass ratio is $m_i/m_e=100$ and light speed is $c = 15V_A$, where V_A is the Alfvén speed based on B_0 and n_0 . The computation is carried out in a rectangular domain in the (x, z) plane whose size is $(12.8c/\omega_{\rm pi}) \times (6.4c/\omega_{\rm pi})$ with grid number 512×256 . Thus, the spatial resolution is $0.025c/\omega_{\rm pi} = 0.25c/\omega_{\rm pe}$. The time step is $\Omega_i \Delta t = 0.001$, where Ω_i is the ion gyro-frequency. We employ 10⁹ particles in the simulation domain. The periodic boundary conditions are used along the x direction. The ideal conducting boundary conditions for the electromagnetic fields and reflected boundary conditions for particles are used in the z direction.

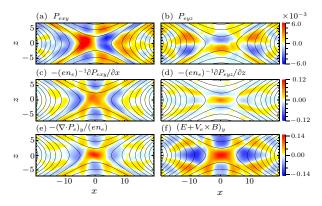


Fig. 1. The electrons off-diagonal pressure tensor terms P_{exy} (a) and P_{eyz} (b), the gradient of P_{exy} (c) and P_{eyz} (d), the sum of the two gradient terms (e), and the non-ideal electric field $(E+V_e\times B)_y$ (f) at $\Omega_{\rm i}t=15$ in the antiparallel reconnection. The in-plane magnetic field lines are also presented.

A single X line is formed near the center of the simulation domain and the reconnection rate attains its maximum around $\Omega_{i}t = 16$. Figure 1 exhibits the electron off-diagonal pressure tensor terms P_{exy} (Fig. 1(a)) and P_{eyz} (Fig. 1(b)), the gradient of P_{exy} (Fig. 1(c)) and P_{eyz} (Fig. 1(d)), the sum of the two gradient terms (Fig. 1(e)), and the non-ideal electric

field $(\boldsymbol{E} + \boldsymbol{V}_e \times \boldsymbol{B})_y$ at $\Omega_i t = 16$ (Fig. 1(f)). The off-diagonal term P_{exy} has a bipolar structure along z=0 around the X line, while the off-diagonal term P_{eyz} has a bipolar structure along x=0 around the X line. Their gradients peak at the X line. From Figs. 1(e) and 1(f), we can also find that the non-ideal electric field $E + V_e \times B$ around the X line is well represented with the gradient of electron pressure term near the X line (the electron diffusion region with the size around $c/\omega_{\rm pe}$), which implies that the electron inertial effect is significantly small there. [15,18] This can be seen more clearly in Fig. 2, which shows the profile of the reconnection electric field, the electromotive force term, and the off-diagonal electron pressure tensor term along z = 0 at $\Omega_i t = 16$. The electromotive force term supports the reconnection electric field at $|x| \geq 0.3c/\omega_{\rm pi}$. In the vicinity of the X line with $|x| \leq 0.3c/\omega_{\rm pi}$, the reconnection electric field is mainly balanced by the off-diagonal electron pressure tensor term. Note that the spatial coordinates in the figures are normalized by the electron inertial length.

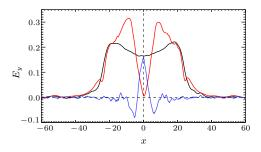


Fig. 2. Profiles of the reconnection electric field (the black line), the electromotive force term (red line) and the off-diagonal electron pressure tensor term (blue line) along z=0 at $\Omega_{\rm i}t=16.0$.

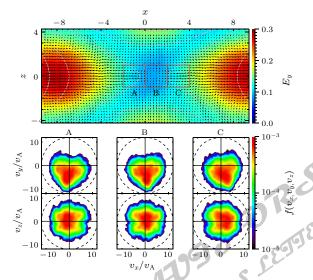


Fig. 3. The in-plane electron flow vectors in the antiparallel reconnection and the out-of-plane electric field (filled contours) are shown in the top panel. The bottom panel shows the electrons velocity distributions $f(v_x, v_y)$ and $f(v_x, v_z)$ in the marked regions in the top panel.

Figure 3 shows the in-plane electron bulk flow vectors (the arrows in the top panel) and the corre-

sponding electron velocity distributions $f(v_x, v_y)$ and $f(v_x, v_z)$ (the bottom panel) in three different regions (marked with A, B and C, respectively) around the X line at $\Omega_{\rm i}t=16$. The background colors and solid lines in the top panel represent the out-of-plane electric field and in-plane magnetic field lines, respectively. The electron flow patterns above and below the plasma sheet are symmetric. Electrons move through the electron diffusion region, becoming accelerated by the reconnection electric field, and they are then expelled away from the X line as a super-Alfvénic jet. [23,24] The electron velocity distribution in region B is almost symmetric along, which leads to $P_{exy}\approx 0$. In regions A and C the symmetry is broken, which results in the non-zero values of P_{exy} .



Fig. 4. The simplified configuration of electromagnetic fields in the vicinity of the X line for theoretical calculation.

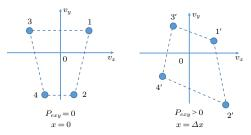


Fig. 5. The distributions of the four typical electrons in the (v_x, v_y) plane when they are located at x = 0 and $x = \Delta x$, respectively.

The balance between the reconnection electric field and the gradient of the electron pressure around in the electron diffusion region can be investigated by analyzing the typical electron trajectories. [25] Let us follow several electron motions along z = 0. First, we assume that the electromagnetic field is $\mathbf{E} = (0, E_y, 0)$ and $\mathbf{B} = (0, 0, B_z)$ in the electron diffusion region, as shown in Fig. 4. We consider the electron trajectories in the (v_x, v_y) plane of four typical electrons near the X line (x = 0). In Fig. 5, we plot the locations of these four electrons in the (v_x, v_y) plane when their positions are at x = 0 and $x = \Delta x$, respectively. Electrons 1 and 2 move from x = 0 to $x = \Delta x$, while electrons 3 and 4 move from $x = \Delta x$ to x = 0. The motions of the electrons can be described by Newton's equation

$$m_e d\mathbf{v}/dt = -e(\mathbf{E} + \mathbf{v} \times \mathbf{B}), \tag{5}$$

In our calculation, we assume that the velocities of electrons 1, 2, 3, and 4 at x = 0 are (a_1, b_1) , (a_2, b_2) , $(-a_1, b_1)$, and $(-a_2, b_2)$. Under this assumption, the

velocities of electrons 1 and 2 at $x = \Delta x$ are

$$v'_{1x} = a_1 - \frac{e}{m_e} b_1 B_z \Delta t$$

$$v'_{1y} = b_1 - \frac{e}{m_e} (E_y - a_1 B_z) \Delta t$$

$$v'_{2x} = a_2 - \frac{e}{m_e} b_2 B_z \Delta t$$

$$v'_{2y} = b_2 - \frac{e}{m_e} (E_y - a_2 B_z) \Delta t,$$
(6)

and the velocities of electrons 3 and 4 at $x = \Delta x$ are

$$v'_{3x} = -a_1 + \frac{e}{m_e} b_1 B_z \Delta t$$

$$v'_{3y} = b_1 + \frac{e}{m_e} (E_y + a_1 B_z) \Delta t$$

$$v'_{4x} = -a_2 + \frac{e}{m_e} b_2 B_z \Delta t$$

$$v'_{4y} = b_2 + \frac{e}{m_e} (E_y + a_2 B_z) \Delta t.$$
(7)

Note that the time interval Δt is much smaller than the electron gyroperiod, we can then neglect $o(\Delta t^2)$ terms. Hence, the average velocities of these four electrons at $x = \Delta x$ are $\bar{v}_x' = 0$, $\bar{v}_y' = \frac{1}{2}(b_1 + b_2) + \frac{1}{2}\frac{e}{m_e}B_z\Delta t(a_1 + a_2)$. The contribution from these four electrons to the electron off-diagonal pressure tensor term P_{exy} can be calculated by

$$P_{exy} = m_e \sum_{j=1}^{4} (v'_{jx} - \bar{v}'_x)(v'_{jy} - \bar{v}'_y), \tag{8}$$

where the bar is the notation for an ensemble average. After substituting the velocity expressions of the electrons at $x = \Delta x$ (Eqs. (6) and (7)) into Eq. (8), we can obtain

$$P_{exy} = -2(a_1 + a_2)eE_y\Delta t + 2\frac{e^2}{m_e}B_zE_y(b_1 + b_2)\Delta t^2.$$
 (9)

Neglecting the $o(\Delta t^2)$ term, the result is

$$P_{exy} = -2(a_1 + a_2)eE_y\Delta t. (10)$$

Hence, the gradient of the electron off-diagonal terms is

$$-\frac{1}{n_e e} (\nabla \cdot \mathbf{P}_e)_y = -\frac{1}{4e} \frac{P_{exy}}{\Delta x}.$$
 (11)

After substituting the off-diagonal expression (10) at $x = \Delta x$ into Eq. (11) and using $\Delta x \sim (a_1 + a_2)\Delta t/2$, we can obtain

$$-\frac{1}{n_e e} (\nabla \cdot \mathbf{P}_e)_y = E_y. \tag{12}$$

This is the general Ohm law in the vicinity of the X line during the anti-parallel reconnection.

In summary, a 2D PIC simulation of anti-parallel magnetic reconnection has first been performed to

show that in the electron diffusion region the reconnection electric field is mainly balanced by the gradient of the electron pressure. Then, by following typical electron trajectories in the electromagnetic field, we also find that the resulted gradient of the electron pressure is equal to the reconnection electric field. The microphysical evidence, of which the reconnection electric field is mainly balanced by the gradient of the electron pressure in the electron diffusion region, is given.

References

- [1] Vasyliunas V M 1975 Rev. Geophys. 13 303
- Biskamp D 2000 Magnetic Reconnection in Plasmas (Cambridge: Cambridge University Press)
- [3] Priest E and Forbes T 2000 Magnetic Reconnection: MHD Theory and Applications (Cambridge: Cambridge University Press)
- [4] Guo J, Lu Q M, Wang S and Fu X R 2005 Chin. Phys. Lett. **22** 409
- [5] Fu X R, Lu Q M and Wang S 2006 Phys. Plasmas ${\bf 13}$ 012309
- Huang C, Lu Q M and Wang S 2010 Phys. Plasmas 17 072306
- [7] Lu S, Lu Q M, Huang C and Wang S 2013 Phys. Plasmas **20** 061203
- [8] Drake J F, Swisdak M, Che H and Shay M A 2006 Nature **443** 553
- [9] Pritchett P L 2006 Geophys. Res. Lett. 33 L13104
- [10] Wang R S, Lu Q M, Li X, Huang C and Wang S 2010 J.

- Geophys. Res. 115 A11201
- [11] Hesse M, Neukirch T, Schindler K, Kuznetsova M and Zenitani S 2011 Space Sci. Rev. 160 3
- Hesse M and Winske D 1994 J. Geophys. Res. 99 11177
- [13] Hesse M, Schindler K, Birn J and Kuznetsova M 1999 Phys. Plasmas 6 1781
- [14] Lu Q M, Wang R S, Xie J L, Huang C, Lu S and Wang S 2011 Chin. Sci. Bull. 56 48
- [15] Pritchett P L 2001 J. Geophys. Res. 106 3783
- [16] Lu Q M, Huang C, Xie J L, Wang R S, Wu M Y, Vaivads A and Wang S 2010 *J. Geophys. Res.* **115** A11208

 [17] Lu S, Lu Q M, Cao Y, Huang C, Xie J L and Wang S 2011
- Chin. Sci. Bull. 56 48
- $[18]\ {\rm Lu}\ {\rm Q}\ {\rm M}, {\rm Lu}\ {\rm S}, {\rm Huang}\ {\rm C}, {\rm Wu}\ {\rm M}\ {\rm Y}\ {\rm and}\ {\rm Wang}\ {\rm S}\ 2013\ {\it Plasma}$ Phys. Control. Fusion 55 085019
- [19] Birn J and Priest E R 2007 Reconnection of magnetic field: Magnetohydrodynamics and Collisionless Theory and Observations (Cambridge: Cambridge University Press)
- [20] Guo J, Lu Q M, Wang S, Wang Y M and Dou X K 2004 Chin. Phys. Lett. 21 1306
- [21] Zhang Z C, Lu Q M, D O N G Q Li, Lu S, Huang C, Wu M Y, Sheng Z M, Wang S, Zhang J et al 2013 Chin. Phys. Lett. **30** 045201
- [22] Wang P R, Huang C, Lu Q M, Wang R S and Wang S 2013 Chin. Phys. Lett. 30 125202
- [23] Shay M A, Drake J F and Swisdak M 2007 Phys. Rev. Lett. 99 155002
- [24] Phan T D, Paschmann G, Twitty C, Mozer F S, Gosling J T, Eastwood J E, Oieroset M, Reme H and Lucek E 2007 Geophys. Res. Lett. 34 L14104
- [25] Cai H J, Ding D Q and Lee L C 1994 J. Geophys. Res. $\bf 99$

Chinese Physics Letters

Volume 32 Number 4 April 2015

GENERAL

- 040201 Bursting Behavior in the Piece-Wise Linear Planar Neuron Model with Periodic Stimulation JI Ying, WANG Ya-Wei
- 040202 Realization of the Infinite-Dimensional 3-Algebras in the Calogero-Moser Model YANG Yan-Xin, YAO Shao-Kui, ZHANG Chun-Hong, ZHAO Wei-Zhong
- 040301 The Noncommutative Landau Problem in Podolsky's Generalized Electrodynamics DIAO Xin-Feng, LONG Chao-Yun, KONG Bo, LONG Zheng-Wen
- 040302 Dynamics of Open Systems with Affine Maps ZHANG Da-Jian, LIU Chong-Long, TONG Dian-Min
- 040303 Entanglement-Enhanced Two-Photon Delocalization in a Coupled-Cavity Array TANG Shi-Qing, YUAN Ji-Bing, WANG Xin-Wen, KUANG Le-Man
- 040501 Propagation and Interaction of Edge Dislocation (Kink) in the Square Lattice JIA Li-Ping, Jasmina Tekić, DUAN Wen-Shan
- 040502 Robust Synchronization in an E/I Network with Medium Synaptic Delay and High Level of Heterogeneity

 HAN Fang, WANG Zhi-Jie, FAN Hong, GONG Tao

NUCLEAR PHYSICS

042501 Residual Nuclides Induced in Cu Target by a 250 MeV Proton Beam
ZHANG Hong-Bin, ZHANG Xue-Ying, MA Fei, JU Yong-Qin, GE Hong-Lin, CHEN Liang,
ZHANG Yan-Bin, WEI Ji-Fang, LI Yan-Yan, LUO Peng, WANG Jian-Guo, WAN Bo, XU Xiao-Wei,
ZHOU Bin

ATOMIC AND MOLECULAR PHYSICS

- 043201 Laser-Induced Graphite Plasma Kinetic Spectroscopy under Different Ambient Pressures K. Chaudhary, S. Rosalan, M. S. Aziz, M. Bohadoran, J Ali, P. P. Yupapin, N. Bidin, Saktioto
- 043202 Generation of Linear Isolated Sub-60 Attosecond Pulses by Combining a Circularly Polarized Pulse with an Elliptically Polarized Pulse XIA Chang-Long, MIAO Xiang-Yang
- 043301 Optical Response of CeB_6 Nanoparticles with Different Sizes and Shapes from Discrete-Dipole Approximation CHAO Luo-Meng, BAO Li-Hong, O. Tegus

FUNDAMENTAL AREAS OF PHENOMENOLOGY(INCLUDING APPLICATIONS)

- 044101 Doppler Spectrum Analysis of Time-Evolving Sea Surface Covered by Oil Spills YANG Peng-Ju, GUO Li-Xin, JIA Chun-Gang
- 044102 Microwave Absorption Properties of Polyester Composites Incorporated with Heterostructure Nanofillers with Carbon Nanotubes as Carriers LIU Hai-Tao, LIU Yang, WANG Bin-Song, LI Chen-Sha
- 044201 Wavelength-Tunable Single Frequency Ytterbium-Doped Fiber Laser with Loop Mirror Filter LU Bao-Le, HUANG Sheng-Hong, YIN Mo-Juan, CHEN Hao-Wei, REN Zhao-Yu, BAI Jin-Tao
- 044202 Polarization-Stable 980 nm Vertical-Cavity Surface-Emitting Lasers with Diamond-Shaped Oxide Aperture
 WU Hua, LI Chong, HAN Min-Fu, WANG Wen-Juan, SHI Lei, LIU Qiao-Li, LIU Bai, DONG Jian, GUO Xia
- 044301 Preliminary Study on Underwater Ambient Noise Generated by Typhoons WANG Jing-Yan, LI Feng-Hua

PHYSICS OF GASES, PLASMAS, AND ELECTRIC DISCHARGES

- 045201 On the Gradient of the Electron Pressure in Anti-Parallel Magnetic Reconnection WANG Huan-Yu, HUANG Can, LU Quan-Ming, WANG Shui
- 045202 Reduction of Reactive-Ion Etching-Induced Ge Surface Roughness by SF_6/CF_4 Cyclic Etching for Ge Fin Fabrication MA Xue-Zhi, ZHANG Rui, SUN Jia-Bao, SHI Yi, ZHAO Yi

CONDENSED MATTER: STRUCTURE, MECHANICAL AND THERMAL PROPERTIES

- 046201 Acoustic Response and Micro-Damage Mechanism of Fiber Composite Materials under Mode-II Delamination ZHOU Wei, LV Zhi-Hui, WANG Ya-Rui, LIU Ran, CHEN Wei-Ye, LI Xiao-Tong
- **046801 Controllable Nucleation of Nanobubbles at a Modified Graphene Surface**MA Wang-Guo, ZHANG Meng, NIE Xue-Chuan, WANG Chun-Lei, FANG Hai-Ping, HE Meng-Dong, ZHANG Li-Juan
- 046802 Low-Temperature Deposition of nc-SiO $_x$:H below 400°C Using Magnetron Sputtering LI Yun, YIN Chen-Chen, JI Yun, SHI Zhen-Liang, JIN Cong-Hui, YU Wei, LI Xiao-Wei

CONDENSED MATTER: ELECTRONIC STRUCTURE, ELECTRICAL, MAGNETIC, AND OPTICAL PROPERTIES

- **047201** Electron Correlation Effects in Polaron-Pair Recombination in Conjugated Polymers ZHAO Hong-Xia, ZHAO Hui, CHEN Yu-Guang, YAN Yong-Hong
- 047202 Potential Barrier Behavior of BaTiO₃-(Bi_{0.5}Na_{0.5})TiO₃ Positive Temperature Coefficient of Resistivity Ceramic
 LENG Sen-Lin, SHI Wei, LI Guo-Rong, ZHENG Liao-Ying
- 047301 Fabrication and Characterization of a Single Electron Transistor Based on a Silicon-on-Insulator
 SU Li-Na, LV Li, LI Xin-Xing, QIN Hua, GU Xiao-Feng
- **047302** Frequency Performance of Ring Oscillators Based on a-IGZO Thin-Film Transistors YU Guang, WU Chen-Fei, LU Hai, REN Fang-Fang, ZHANG Rong, ZHENG You-Dou, HUANG Xiao-Ming
- 047303 Single- and Few-Electron States in Deformed Topological Insulator Quantum Dots LI Jian, ZHANG Dong
- 047304 Thermoelectric Transport by Surface States in $\rm Bi_2Se_3$ -Based Topological Insulator Thin Films LI Long-Long, XU Wen
- 047305 Influence of Temperature on the Conductivity of Multi-walled Carbon Nanotube Interconnects

 LU Qi-Jun, ZHU Zhang-Ming, YANG Yin-Tang, DING Rui-Xue
- 047401 Universality of a Critical Magnetic Field in a Holographic Superconductor D. Momeni, R. Myrzakulov
- 047402 Dependence of Switching Current Distribution of a Current-Biased Josephson Junction on Microwave Frequency
 ZHAI Ji-Quan, LI Yong-Chao, SHI Jian-Xin, ZHOU Yu, LI Xiao-Hu, XU Wei-Wei, SUN Guo-Zhu, WU Pei-Heng
- 047403 Degradation Mechanism of the Superconducting Transition Temperature in Nb Thin Films SONG Xiao-Hui, JIN Yi-Rong, FAN Zhen-Jun, MI Zhen-Yu, ZHANG Dian-Lin
- 047501 Doping Effect of Co at Ag Sites in Antiperovskite Mn₃AgN Compounds CHU Li-Hua, WANG Cong, SUN Ying, LI Mei-Cheng, WAN Zi-Pei, WANG Yu, DOU Shang-Yi, CHU Yue
- 047502 The Magnetic Anisotropy and Complete Phase Diagram of CuFeO₂ Measured in a Pulsed High Magnetic Field up to 75 T
 ZUO Hua-Kun, SHI Li-Ran, XIA Zheng-Cai, HUANG Jun-Wei, CHEN Bo-Rong, JIN Zhao, WEI Meng, OUYANG Zhong-Wen, CHENG Gang

047801 Temperature Dependence of Raman Scattering in 4H-SiC Films under Different Growth Conditions

WANG Hong-Chao, HE Yi-Ting, SUN Hua-Yang, QIU Zhi-Ren, XIE Deng, MEI Ting, Tin C. C., FENG Zhe-Chuan

CROSS-DISCIPLINARY PHYSICS AND RELATED AREAS OF SCIENCE AND TECHNOLOGY

048201 Two-Photon Fluorescence Properties and Ultrafast Responses of a Hyperbranched Diketo-Pyrrolo-Pyrrole Polymer with

Triphenylamine as the Core

WANG Yao-Chuan, JIANG Yi-Hua, WANG Gui-Qiu, LIU Da-Jun, LI Bo, HUA Jian-Li

048202 Numerical Investigation on the Propagation Mechanism of Steady Cellular Detonations in Curved Channels

LI Jian, NING Jian-Guo, ZHAO Hui, HAO Li, WANG Cheng

- 048501 Analysis of Capacitance-Voltage-Temperature Characteristics of GaN High-Electron-Mobility Transistors ZHAO Miao, LIU Xin-Yu
- 048701 Spectroscopic Characterization of Staphylococcal Nuclease Mutants with Tryptophan at Internal Sites
 GAO Guang-Yu, LI Yu, WANG Wei, ZHONG Dong-Ping, WANG Shu-Feng, GONG Qi-Huang